

DEMOUNTABLE GLASS PARTITION SYSTEM

TABLE OF CONTENT

| Company Profile | 1 |
|--------------------------------------|----|
| Fine Glaze | 3 |
| Slim Glaze | 5 |
| V16 Slim Glaze | 7 |
| Ultra Glaze | 9 |
| Wide Single Glaze | 11 |
| Wide Double Glaze | 13 |
| Single Glaze Stile Door | 15 |
| Double Glaze Stile Door | 17 |
| Sliding Door | 19 |
| Sliding Folding Partition | 21 |
| Technical Power Panel | 23 |
| Architectural Hardware & Accessories | 25 |
| Our Respected Clients | 30 |
| Our Projects | 34 |
| | |

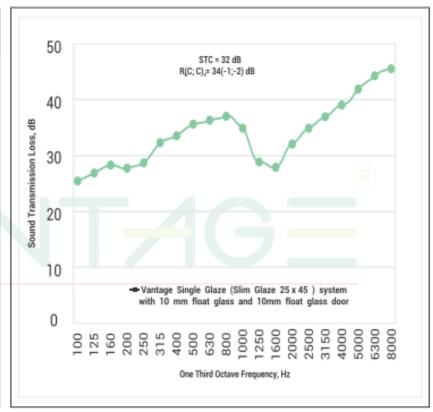
PERFORMANCE CERTIFICATE

SOUND TRANSMISSION

Sound transmission loss test results of Vantage Single Glaze partition system with 10mm float glass and 10mm float glass door tested as per ISO 10140 - 2/ ASTM E90 using Reverberation chambers at ARAI, India

Test report No. NVH/7842/2017-18/590(V-5)

| One Third Octave Frequency, Hz | Sound Transmission Loss, dB | Standard deviation, dB | |
|---|-----------------------------------|------------------------------|--|
| 100 | 25.7 | 0.2 | |
| 125 | 27.5 | 0.2 | |
| 160 | 28.7 | 1.5 | |
| 200 | 28.0 | 1.2 | |
| 250 | 29.0 | 0.5 | |
| 315 | 32.5 | 0.7 | |
| 400 | 34.3 | 1.1 | |
| 500 | 35.3 | 1.1 | |
| 630 | 36.5 | 0.7 | |
| 800 | 37.2 | 0.6 | |
| 1000 | 34.7 | 0.7 | |
| 1250 | 29.2 | 0.8 | |
| 1600 | 28.1 | 0.6 | |
| 2000 | 32.0 | 0.3 | |
| 2500 | 34.7 | 0.1 | |
| 3150 | 37.1 | 0.3 | |
| 4000 | 39.6 | 0.7 | |
| 5000 | 41.6 | 0.1 | |
| 6300 | 44.0 | 0.3 | |
| 8000 | 45.0 | 0.2 | |
| STC | 32 | _ | |
| R, C;C, | 34(-1;-2) | _ | |



The sound transmission class (STC) is calculated as per ASTM E-413 and weighted sound reduction index with spectrum adaptation terms R (C) is calculated as per ISO 717-1

| Sound transmission class (STC) | 32 dB |
|---|---------------|
| Weighted sound reduction index with spectum adaption terms R _w (C ₁₀₀₋₅₀₀₀ ; C _{H100-5000}) | 34 (-1;-2) dB |



Add: Shop No. 336, 3rd Floor, V-Mall, Thakur Complex, W.E. Highway, Kandivali (East), Mumbai - 400101.

P: +91 99303 16425

E: info@vantageindia.in, W: www.vantageindia.in

COMMITMENT TO EXCELLENCE















COMPANY PROFILE

Vantage India Pvt Ltd. is among the pioneering brands for Architectural Products and Services for commercial interior spaces. Our products are essential elements for modern, beautiful and functional workspace environments. We assist Architects and Designers by providing a wide range of solutions for each individual project.

Vantage make 'Demountable Glass Partition Systems' have a modular design which makes it easy to install and if necessary re-work or move the partition. To give a consistent and finished look to the space Vantage also provides aluminium skirting, interior accessories like corner guards, hat profiles, step nose, levelling profiles and also solid and glass door hardware which complement our movable partition systems to provide a complete consistent system. Besides our existing systems we continuously research the market for any application or requirement which can set us apart and benefit our customers.

Vantage is also committed for the research and application of energy conservation, acoustic manipulation and in creating a smarter space for our customers.



"To provide customer oriented solutions with the best products, services and pricing and hence build a strong trustworthy relationship with our clients and make Vantage an industry giant."

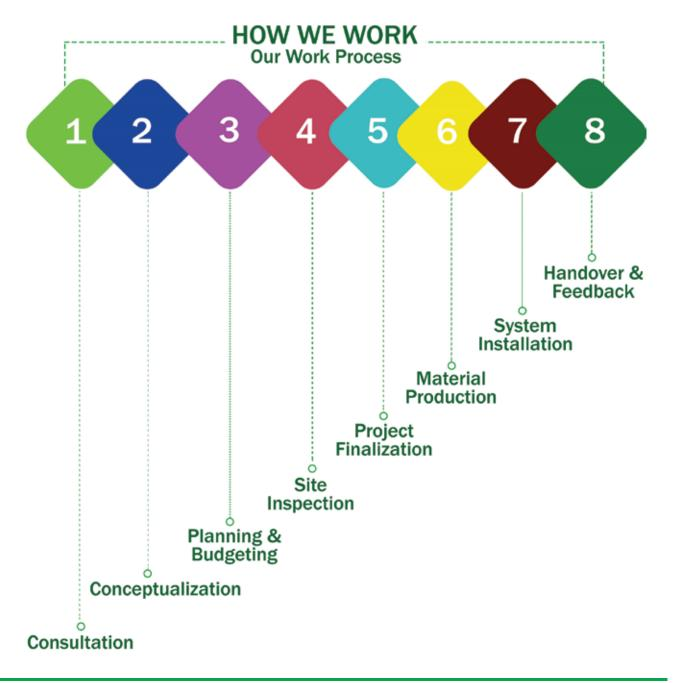


"To thoroughly assess each requirement and to ensure that we not only meet but exceed client expectations by providing the most efficient solutions via effective use of our products and services."





The demountable glass partition systems by Vantage are widely used for optimisation and compartmentalisation of workspace across various professional fields such as – Corporate Offices, Banks, Research Laboratories, Educational Universities, Building Entrance Systems, Industrial Manufacturing Facilities, Conference/Convention Halls, Hospitals and Clinics. Besides these professional applications our products have also been applied in modern/smart home designs.







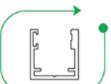
The Fine Glaze demountable partition system offers a seamless, almost borderless look on either side of the glazing. This system is most feasible for a low budget application.

- Section Variants (height x width): 25x25mm | 40x25mm
- Matte Silver & Matte Black Anodized Finish available, other finishes available on request
- Glass supported : 10 and 12mm thickness
- Single glazing system
- Acoustical Insulation: 32 dB
- Stable up to a height of 3000mm
- Curved partition is available









Fine Glaze Fix



VGP-T-10/12



Clear VHB Tape



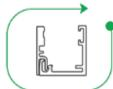
Fine Glaze Fix



VGP-I-10/12/13.5



VCP-I-10/12mm



Fine Glaze Folding



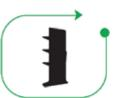
K Type Gasket



VCP-L-10/12mm



VGP-L-10/12



08 Gasket



VCP-T-10/12mm

SLIM GLAZE




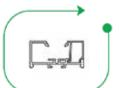
The Slim Glaze demountable partition system is the industry standard and most widely used system. Slim Glaze provides a modern and sleek aesthetic and can also accommodate a variety of door options. It is possible to fabricate a grid glass partition with intermediate members.

- Section Variants (height x width): 25x45mm
- Matte Silver & Matte Black Anodized Finish available, other finishes available on request
- Glass Supported : 8, 10 and 12mm thickness
- Single Glazing System
- Acoustical Insulation: 32 dB
- Stable up to a height of 3000mm
- Available Grid Partition, Curved Partition and Brooklyn System

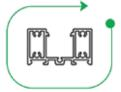




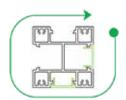




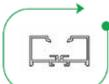
Slim Glaze Folding



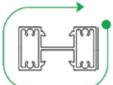
Slim Glaze Door Fix



Slim Glaze T 45x45



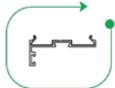
Slim Glaze Fix



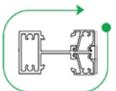
Slim Block Fix



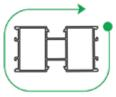
Slim Glaze T 45x80



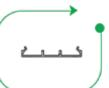
Slim Glaze Rebat



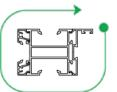
Slim Block M/F



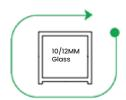
Slim Glaze T 45x100



Slim Glaze Cap



Portel 45x45-4 way



Stick Patti



V16 is the new industry standard in sleek glass partition systems with a complete fixed glass and door solution using the 16x45mm V16 profile array.

Telescopic and Synchronized sliding doors are our latest series being offered using the V16 profile system.

- Section Variants (height x width): 16x45mm
- Matte Silver & Matte Black Anodized Finish available, other finishes available on request
- Glass Supported : 8, 10 and 12 mm thickness
- Single Glazing System
- Acoustical Insulation: 32 dB
- Stable up to a height of 2700mm
- Available Grid Partition, Curved Partition and Brooklyn System





V16 45mm Divider

02 Gasket

04 Gasket

05 Gasket



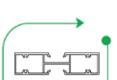
The Ultra Glaze demountable partition system is offers a bold, strong look designed to nullify any undulations that occur in adjacent gypsum partition. These gypsum partitions are of 75mm width as an industry standard and tend to never be straight edged which steals from the aesthetics of the partition system.

- Section Variants (height x width): 25x80mm
- Matte Silver & Matte Black Anodized Finish available, other finishes available on request
- Glass Supported: 8, 10 and 12mm thickness
- Single Glazing System
- Acoustical Insulation: 32 dB
- Stable up to a height of 3000mm
- Available Grid Partition and Brooklyn System







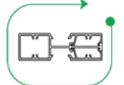


Ultra Brooklyn Fix



Glass Pivot Hinges

Ultra Glaze Cap



Ultra Brooklyn M/F



02 Gasket

Ultra Glaze Folding

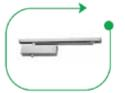


Bottom Lock



04 Gasket

VWGP Rebate



Overhead Door Closer



05 Gasket

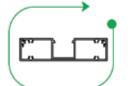


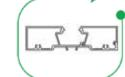
The Wide Glaze demountable partition system offers the best strength and sturdiness and is to be used when glazing height breaches 3000 mm or if a heavy look and rigid structure is desired.

- Section Variants (height x width): 25x100mm
- Matte Silver & Matte Black Anodized Finish available, other finishes available on request
- Glass Supported: 8, 10 and 12mm thickness
- Single Glazing System
- Acoustical Insulation: 32 dB
- Stable up to a height of 3000mm
- Available Grid Partition and Brooklyn System

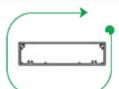








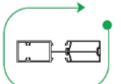




Wide Single Glaze Fix Wide Single Glaze Folding

VWGP Rebate

Wide Single Technical Panel









Wide Single Block M/F

Wide Single Block Fix

VGP-I-10/12/13.5

02 Gasket



05 Gasket

VGP-T-10/12

WIDE DOUBLE GLAZE

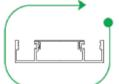


The Wide Double Glaze demountable partition system offers the same strength and sturdiness as the Wide Glaze system. Wide Double Glaze consists of dual tracks for double glazing with a 75mm air gap in between which provides high acoustical insulation and climate control. Grid pattern glass partition using our wide double glaze profile array is Vantage's most premium solution.

- Section Variants (height x width): 25x100mm
- Matte Silver & Matte Black Anodized Finish available, other finishes available on request
- Glass Supported : 10 and 12mm thickness
- Double Glazing System
- Acoustical Insulation: 40 dB
- Stable up to a height of 3000mm
- Available Grid Partition and Brooklyn System







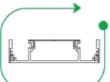
Wide Double Glaze Fix



VGP-I-10/12/13.5



08 Gasket



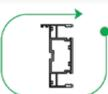
Wide Double Glaze Folding



VGP-L-10/12



02 Gasket



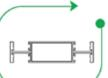
Wide Double Glaze Door Frame



VGP-T-10/12



04 Gasket



Wide Double Glaze Block Fix



K-Type Gasket



05 Gasket

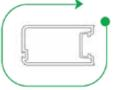
SINGLE GLAZE STILE DOOR

Vantage Stile door frame is an aluminum hinged door shutter system which incorporates a single layer of glazing and multiple accessory options to suit specific needs. It is the new standard in office cabin door shutters replacing patch fitting and wooden door systems.

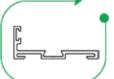
- Section Variants (width x depth): 65x35mm | 75x45mm
- Matte Silver & Matte Black Anodized Finish available, other finishes available on request
- Glass Supported : 8 and 10mm thickness
- Single Glazed Door System
- Acoustical Insulation: 32 dB
- Maximum Single Shutter Leaf: 2700mm(h) x 900mm(w)







Stile Door Fix 35x65mm/45x75mm



VWGP



Slim Glaze 25x35mm Fix



Q Type Handle Dead Bolt & Cylinder Knob



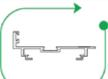
Stile Door Bottom 35x65mm/45x75mm



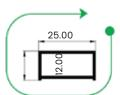
Stile Door S-45x75



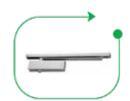
SS Flush Hinges-5BB



VSDP 25x45



Stile Door S-35x65



Overhead Door Closer

DOUBLE GLAZE STILE DOOR



Vantage Stile Double Glaze door frame is an aluminum hinged door shutter system which incorporates two layers of glazing within the shutter and provides the highest acoustical insulation, climate control and aesthetic appeal among all door shutter options.

- Section Variants (width x depth): 100x75mm
- Matte Silver & Matte Black Anodized Finish available, other finishes available on request
- Glass Supported : 6+6 and 8+8mm thickness
- Double Glazed Door System
- Acoustical Insulation: 40 dB
- Maximum Single Shutter Leaf: 2700mm(h) x 900mm(w)

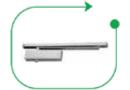









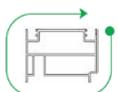
Stile Double Glaze 75x100mm Vertical



Overhead Door Closer



Connector Stile Door



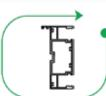
Stile Double Glaze 75x100mm Horizontal



Q Type Handle



08 Gasket



Wide Double Glaze Door Frame



Dead Bolt & Cylinder Knob



04 Gasket



SS Flush Hinges-5BB



VTS-01 Concealed Door Closer



05 Gasket


SLIDING DOOR



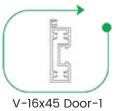
Vantage Sliding door systems are available in various options single/double leaf, stile frame/frameless sliding doors. Our sliding door systems are best used in low carpet area workspaces, to maximise uninterrupted, usable space by eliminating the swing action of the shutter.

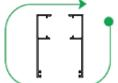
- Frameless and Stile shutter options available
- Glass Supported : 6mm thickness
- **Single Glazed Door System**
- Maximum Single Shutter Leaf: 2700mm(h) x 900mm(w)



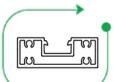




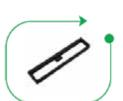




Sliding Track Cover



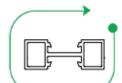
V16 Door



Sliding Handle Lock



02 Gasket



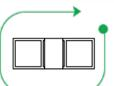
V16x45mm Divider



Soft Close Wheel



04 Gasket



Brooklyn Profile



Sliding Track 01



05 Gasket

SLIDING FOLDING PARTITION

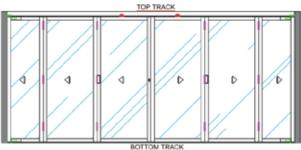


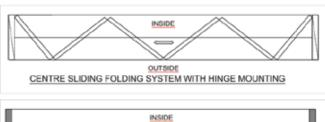
Vantage Sliding Folding partition system is designed to divide a large space into compartments with the flexibility of being able to quickly re-arrange the partition so as to merge the divided compartments back into one large space.

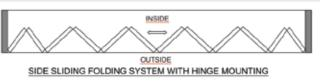
- Frameless and Stile Shutter Options available
- Glass Supported : 10mm thickness
- Single Glazed Sliding Folding System
- Maximum Single Shutter Leaf: 3000mm(h) x 900mm(w)











TECHNICAL POWER PANEL

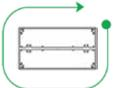


The Technical Panel is a box type section which is used adjacent to cabin/lobby doors to accommodate biometric entry control, switches, keypads etc. and the wiring for the same without any interference with the look of the partition system. Can accommodate switch boards up to 300mm in width.

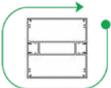
- Section Variants: 50x100mm | 100x100mm | 100x200mm | 100x300mm
- Matte Silver & Matte Black Anodized Finish Available, other finishes available on request
- Applicable up to a height of 3000mm



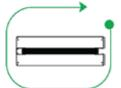




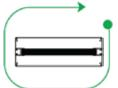
Technical Power Panel 100x50mm



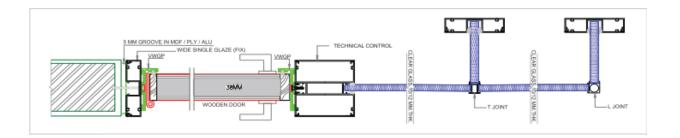
Technical Power Panel 100x100mm



Technical Power Panel 100x200mm



Technical Power Panel 100x300mm



ARCHITECTURAL HARDWARE & ACCESSORIES

STUDIO GLASS DOOR LOCK

VPSL - 101



Suitable for 10mm/12mm Glass

Material : Alloy

Finish : Silver/Black Anodized Color

/TS-ACC-SADDLE PLATE

SADDLE PLATE



Suitable for 10mm/12mm Glass

(Plate for Mounting Door Closer on Glass)

Material : Aluminium

Finish : Anodized-Silver/Black/Gold Color

GLASS DOOR HINGES



Maximum Door Weight : 50kg/Pair Maximum Door Size : 900mm x 2400mm

Glass Thickness : 10mm / 12mm

Material: Aluminium

Finish : Anodized-Silver/Black Color

CONCEALED DOOR CLOSER

/TS - 01



Maximum Door Weight: 90kg

Maximum Door Size: 900mm x 2400mm

Material : Aluminium

Finish : Anodized-Silver/Black Color

GLASS PIVOT HINGES



Maximum Door Weight : 80kg/Pair Maximum Door Size : 900mm x 2400mm

Glass Thickness: 10mm / 12mm Material: Alloy

Finish : Anodized-Silver/Black Color

OVERHEAD DOOR CLOSER

TS - 02



Maximum Door Weight: 80kg

Maximum Door Size: 900mm x 2400mm

Glass Thickness: 10mm / 12mm

Material : Aluminium

Finish : Anodized-Silver/Black/Gold Color

SPRING HINGES



Self Closer Spring Hinges

Maximum Door Weight : 40kg/Pair Maximum Door Size : 900mm x 2400mm

Glass Thickness: 10mm / 12mm

Function: With spring

Advantage: Better on closing and opening Finish: Anodized-Silver/Black /Gold Color

OPEN DOOR CLOSER

/TS - 03



Maximum Door Weight: 50kg

Maximum Door Size: 900mm x 2400mm

Material : Alloy

Finish : Silver/Black Color

Q TYPE HANDLE



Material: Stainless Steel SUS304

: Stainless Steel/Black/Gold Color

: Ø 25mm x 350/450mm

NARROW STILE DEAD BOLT

Close Body Dead Bolt for Aluminium Door/

Wooden Double Throw Dead Bolt

Material: Stainless Steel

Size : 35mm

Finish : Satin Finish/Black Color

NARROW STILE MORTICE HANDLE



Material: Stainless Steel SUS304

: Ø 19mm Size

Finish : Satin/Black/Gold Color



One Side Key One Side Knob with Ultra Key Brass 60mm/70mm/120mm Finish : SS Finish/Black Color

PULL HANDLE



Material: Stainless Steel SUS304

Size : Ø 25mm x 350/450/650mm Finish : Satin/Black/Gold Color

BOTTOM LOCK



Glass Thickness: 10mm/12mm Material : Stainless Steel

: SS Finish/Black/Gold Color

NARROW STILE MORTICE LOCK



Narrow Stile Lock Body for Aluminium Door with Latch and Double Throw Dead Bolt

Material : Stainless Steel : 35mm x 85mm Size

: Satin Finish/Black Color Finish

MAGNETIC FRAME DOOR HANDLE WITH LOCK





Glass Thickness: 6mm/8mm

Material : Alloy

: Silver/Black/Gold Color Finish

SLIDING TRACK



Use for VTSS/VSSS - 011/02/03 Size : 2500/3700mm Finish : Silver/Black/Gold Color

V16 SLIDING DOOR HANDLE WITH LOCK

DL - 02



Product : Sliding Door Handle with Lock Material : Stainless Steel/Aluminium Finish : Silver/Black/Gold Color

SLIDING ROLLER



Roller for Stile Door Door Weight upto 60kgs / Set

Finish: Silver Nickle

Maximum Door Size : 600/900mm

V16 SLIDING DOOR HANDLE

VDL - 03



Product : Sliding Door Handle

Material : Aluminium

Finish : Silver/Black/Gold Color

SLIDING ROLLER



Roller for Wooden Door/Stile Door: 35x65x45x75mm Door Weight upto 60kgs / Set

Finish : Nickle

Maximum Door Size: 600/900mm

V16 SLIDING DOOR LOCK

NSDL - 05



Glass Thickness : 8mm/6mm
Product : Sliding Door Lock
Finish : Silver/Black/Gold Color

SLIDING COVER



Product : Sliding Top Track Cover Size : 2500/3700mm

Finish : Silver/Black/Gold Color

PIVOT HINGE SET





Suitable for V-16 Stile Door

Use Top & Bottom

Material : Aluminium/Stainless Steel

TELESCOPIC SLIDING SYSTEM

/TSS - 01



Product: 1 Fix 2 Door Content: 1 Set Capacity: 120kgs/2 Door

Finish : Nickle

END CAP

VPS-END-50/75/100



Can be Used with all Types of Corner

Height : 100mm Material : ABS

TELESCOPIC SLIDING SYSTEM

/TSS - 02



Product : 1 Fix 3 Door Content : 1 Set

Capacity: 120kgs/3 Door

Finish : Nickle

ALUMINIUM SKIRTING

VSP-0/75/100mm



Length: 3000mm

Height : 50mm/75mm/100mm

Material : Aluminium

Finish : Silver/Black Anodized/Other

SYNCHRO SLIDING SYSTEM

SSS - 03



Product : Synchro Sliding Door

Content: 1 Set Capacity: 120kgs Finish: Black Color

ALUMINIUM SKIRTING

JC - 60/80mm



Length: 60mm/80mm Height: 100mm

Finish : Silver/Black Anodized

CONNECTOR



Product : Door Connector

Material : Alloy Finish : Silver Color

STAINLESS STEEL FLUSH HINGES

VFH - 5BB



Material : Stainless Steel SUS304
Type : Ball Bearing Hinges
Size : 5x3x3mm/4x3x3mm

Finish : Stainless Steel/Black/Gold Color

ALUMINIUM T PROFILE

Suitable for Joining Three Meeting at a Common Point, Transparent Type to be use on Profile for Fixing Glasses

Length: 3000mm

: Silver/Black Anodized Finish

ALUMINIUM I PROFILE



Suitable for Joining Two Glasses (180°) Transparent Type to be use on Profile for

Fixing Glasses

: 3000mm Length

: Silver/Black Anodized Finish

ALUMINIUM L PROFILE



Suitable for L Joining at a Common Point (90°), Transparent Type to be use on Profile for Fixing Glasses

: 3000mm Length

: Silver/Black Anodized Finish

ALUMINIUM CARPET EDGE PROFILE

03



Length : 3000mm Size : 30mm x 4.5mm Finish : Silver/Black Anodized

ALUMINIUM HAT PROFILE



Hat Aluminium Profile are Developed to Make Wall Design Visually Attractive Ideal for Junction of 2 Different Materials

Length : 3000mm

Width : 5mm/8mm/10mm : Silver/Black Anodized Finish

STAIR NOSEING





Aluminium Profile Length : 3000mm : 24mm/9mm Size : Silver/Black Color Finish

ALUMINIUM CARPET PROFILE

- 02



Variable Double Sided Profile Which Bend as per Height of the Flooring on Either Side

Length

: 3000mm Width : 28mm

: Silver/Black Anodized Finish

ALUMINIUM L CORNER



Provide Protection to Edge of Wall Corner. Economical Option for Edge of Wall Corner Protection

: 3000mm Length

: 12x12 / 15x15 / 19x19 / 25x25 / 38x38mm Width

: Silver/Black Anodized Finish

CLIENT'S TESTIMONIALS

ASTA-Architects & Desugners

It's been a fantastic experience to be working with Vantage India. Timely & prompt response! Multiple & fantastic options for partitions & hardware.

Highly recommended.

Thank you to Mr. Shailendra Yadav & his team for a great job.!

Ar. Soniya Tambe - Founder

Design Attic

This is to acknowledge Mr. Shailendra Yadav and their team at Vantage India Pvt. Ltd has done amazing work for us at all our sites. We have been working with them for years and have received amazing service in terms of quality and installations. Be it during consultation, delivery or induction, their promptness and readiness to provide glass partition solutions is impeccable and unparalleled. We have been able to provide some very sleek glass partitions for numerous homes and office spaces due to their expertise and vouch for their work. We have worked with them on many projects and will continue to do so for quality finishing and service.

Many Thanks.

(Dhvani Bhatiya & Rhea Jacob Eapen)

Design Integrated

I have been working with M/S Vantage since the last 14 years and have been getting amazing service for both the quality of product and in the installation. They are extremely knowledgeable and provide the right technical advice and use of product or hardware depending on our requirement and budget. Their response to our immediate requirements is superlative and on a few occasions have delivered in unexpected timelines. Their post sales and installation services is commendable. I can easily vouch for their product and service for both quality and pricing and would recommend him to a lot of my fellow associates.

Many Thanks and wishing them a great future.

(Arch. Sonal Iyer -Founder)

OUR PROJECTS





























CLIENTS

































































































Notes

- The technical specification, presentation and dimensions in the illustrations and non-binding.
- We reserve all the right to make any changes to the technical specification, dimensions of the product, hence we request you to conform it to the company.
- We are not responsible for any errors occur in the printing this catalogue.
- Actual product and the printed colors of product and the surface finishes may be different, but same time it may provide useful guidelines.

VANTAGE INDIA PRIVATE LIMITED

Corporate Office

Office No. 336, 3rd Floor, V-Mall, Off. Western Express Highway, Thakur Complex, Kandivali (East), Mumbai - 400 101.

Factory Outlet

Vantage India Pvt Ltd Phase 2, Gala No. A/3, Shree Ganesh Industrial Estate, Kaman Bhiwandi Road, Behind Sagar Hotel, Chinchoti, Deodal, Vasai (East), Maharashtra - 401208.

+91 91468 44712

Branch Office

152, 8th Main, 8th Cross, Canara Bank Layout, Bangalore - 560 097.

9 +91 83103 41257, 77602 73009

Channel Partner

Earth Interior

No. 135, New Vazhaima Nagar, 9th Street, Krishna Doss Road, Jamaliya, Perambur, Chennai - 600 012.

9+91 89394 02604

earthameer@gmail.com

info@vantageindia.in



www.vantageindia.in

